

**Division of the National Health Laboratory Service** 

# BRANDING

**JUNE 2022** 

## Corporate fonts

#### Design font

Myriad Pro Light

ABCDEFGHIJKLMNOPQRSTUVWXYZ abcdefghijklmnopqrstuvwxyz 1234567890

Myriad Pro Regular

ABCDEFGHIJKLMNOPQRSTUVWXYZ abcdefghijklmnopqrstuvwxyz 1234567890 Myriad Pro Italic

ABCDEFGHIJKLMNOPQRSTUVWXYZ abcdefghijklmnopqrstuvwxyz 1234567890

**Myriad Pro Semibold** 

ABCDEFGHIJKLMNOPQRSTUVWXYZ abcdefghijklmnopqrstuvwxyz 1234567890

**Myriad Pro Bold** 

ABCDEFGHIJKLMNOPQRSTUVWXYZ abcdefghijklmnopqrstuvwxyz 1234567890

#### Web and electronic fonts

Tahoma Regular

ABCDEFGHIJKLMNOPQRSTUVWXYZ abcdefghijklmnopqrstuvwxyz 1234567890

**Tahoma Bold** 

ABCDEFGHIJKLMNOPQRSTUVWXYZ abcdefghijklmnopqrstuvwxyz 1234567890

Tahoma Italic

ABCDEFGHIJKLMNOPQRSTUVWXYZ abcdefghijklmnopqrstuvwxyz 1234567890

#### General usage fonts

Arial Regular

ABCDEFGHIJKLMNOPQRSTUVWXYZ abcdefghijklmnopqrstuvwxyz 1234567890

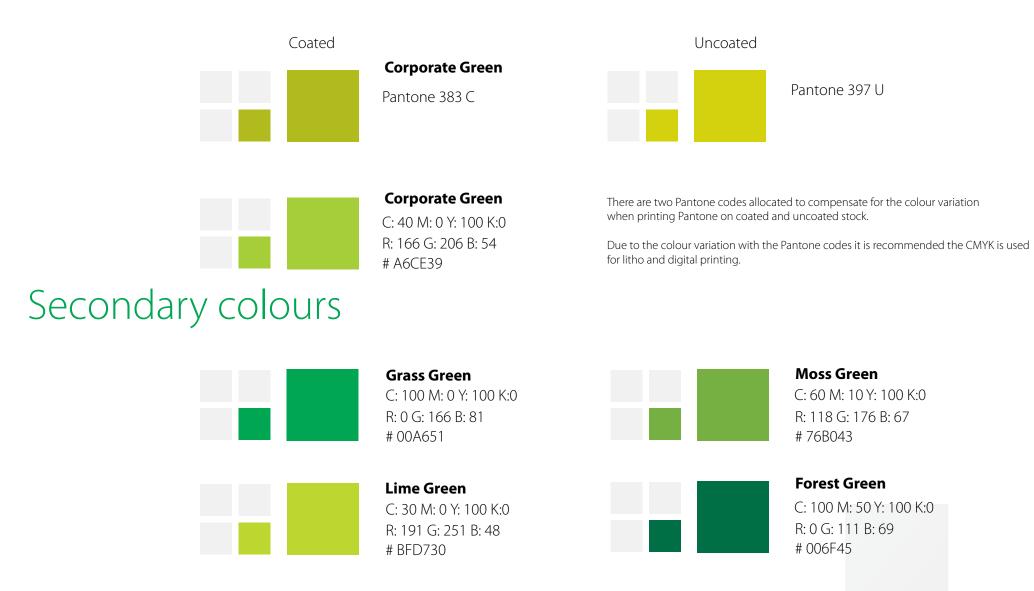
**Arial Bold** 

ABCDEFGHIJKLMNOPQRSTUVWXYZ abcdefghijklmnopqrstuvwxyz 1234567890

Arial Italic

ABCDEFGHIJKLMNOPQRSTUVWXYZ abcdefghijklmnopqrstuvwxyz 1234567890

## Primary colours



#### **FCL OFFICIAL LOGO**



**Division of the National Health Laboratory Service** 



**Division of the National Health Laboratory Service** 

# Logo colour breakdown



**Division of the National Health Laboratory Service** 

Pantone: Coated-383 C / Uncoated-397 U

CMYK: C: 40 M: 0 Y: 100 K:0 RGB: R: 166 G: 206 B: 54

#### **FCL MAIN ENTRANCE GATE BOARD**



**Division of the National Health Laboratory Service** 

Material type = Chromadek Sign

#### **FCL MAIN ENTRANCE BOARD**



**Division of the National Health Laboratory Service** 

# **ENTRANCE**

Material type = Chromadek Sign

#### **FCL DIRECTIONAL BOARD**



**Division of the National Health Laboratory Service** 

Material type = Chromadek Sign

#### **FCL DIRECTIONAL BOARD**



**Division of the National Health Laboratory Service** 

Material type = Chromadek Sign

#### **FCL INDOOR WAY-FINDER BOARD**

## Sample Image



Material type = Chromadek Sign Size = 1200 x 850 mm (7 slates)

**Indoor Building Wayfinder Board** 

#### FCL ALUMINIUM HANGING OFFICE PLATES





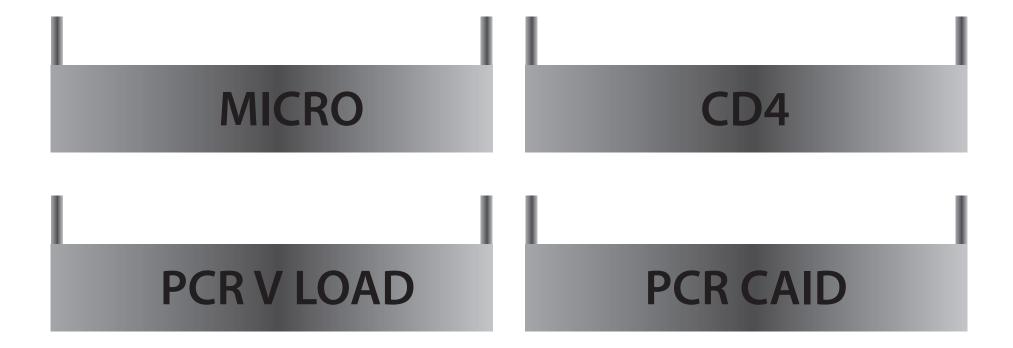
## **Incubator 1**

S/N: 12345



Material type = Aluminium Size =  $20 \times 60 \text{ mm}$ 

#### FCL ALUMINIUM HANGING OFFICE PLATES




Material type = Aluminium

### FCL OUTDOOR WAY-FINDER BOARD (Double sided)

## Sample Image



## Sample Image



Material type = Chromadek Sign Size = 1700 x 500 mm

#### **FCL DIRECTIONAL SIGNAGE BOARD**



**Division of the National Health Laboratory Service** 

> ENTRANCE

Material type = Chromadek Sign

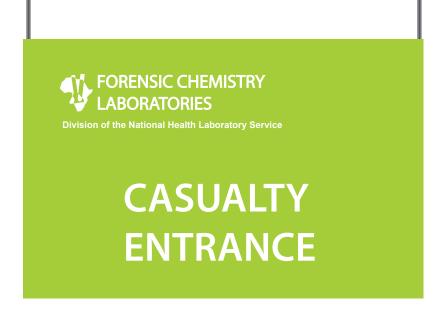
Size =  $420 \times 297 \text{ mm}$ 



**Division of the National Health Laboratory Service** 



#### **FCL INDOOR WAY-FINDER BOARD**





Material type = Chromadek Sign Size = 420 x 297 mm